

Doom STRIDERS

Contents

Introduction	,
Why Doom Striders?	•••
How to Use This Book	
	SI 1
1: THE CAMPAIGN	۲
The Discovery	•••
Putting it Together	
Privateers	
Mercenaries	•••
Operating a Unit	
Maintenance	
3	۰.
2: Construction 19	
Materials	I
Size	1
Torso	2
Head	2
Limbs	2
Craft (Doom Strider) (Int)	2
Armor and Defenses	2
Controls	3
Miscellaneous Augmentations	3.
Weapons & Accessories	4

3: Guiibh i	- -
Energy Costs	
The Battle Grid	
Combat Statistics	
Actions	
Doom Striders in Mass Combat	70
4: Captain 	73
·	
The Role of the Captain	
The Doom Strideras Creature	
Feats	
Skills	
Prestige Classes	
Doom Strider Captain	
Master Engineer	····· 77
E 0: : : : : : : : : : : : : : : : : : :	76
5: Allies & Adversaries	
The Witch Hunters	····· 79
The Lost Angels	
The Banshees	84
Sun Lord's Chosen	
The Blood Watch	90
Metal Fury	0.2

CREDITS

Diesien

Sam Witt

EDITOR

Jim Butler and Steve Creech

CREATIVE DIRECTOR

Kevin Melka

ART DIRECTOR

Brannon Hollingsworth

COVER ARTIST

Kari Christensen

INTERIOR ARTISTS

Christopher Herndon, David Hendee, Ed Bourelle, Jacob Elijah Walker, Jesse Mohn, Joylon Minns, Scott Purdy, Thomas William Babbey, and Yap Chong Aik.

PLAYTESTERS

Mike Kogan, Ron Freking, and Shannon Bennett

PROOFREADERS

Bruce Boughner, Darrin Drader, Kevin Melka, Mike Kogan, Steve Creech, and Thomas Knauss

Distributed worldwide to the book trade by Osseum Entertainment (www.osseum.com); distributed to the toy, comic, and hobby trade by Bastion Press (www.bastionpress.com) and regional distributors.

Bastion Press and the Bastion Press logo are trademarks, and Oathbound is a registered tradermark owned by Bastion Press, Inc. All Bastion characters, character names, and the distinctive likenesses thereof are trademarks owned by Bastion Press, Inc. due System and the due to System in due to System in the due of the Coast and are used according to the terms of the due of System License version 5.0. Dungeons & Dragons and Wizards of the Coast are registered trademarks of Wizards of the Coast, Inc. and are used with permission. A copy of this License can be found at www.wizards.com/due. © 2004 Bastion Press, Inc. All Rights Reserved. Printed in the U.S.A.

Introduction



hether battling lone giants or fighting off hordes of hobgoblins, defense of land (or other territory) in a fantasy world can

be a daunting task. The doom strider is the natural evolution in defensive, magical technology, proceeding from magical armor to simple animated weapons,

to more complex and powerful golems, and finally to the doom strider.

Doom striders large animated suits of armor controlled by the wearer. They incorenormous porate strength, speed, and raw offensive power into a package that any warrior can be trained to operate. More importantly, they provide a platform through which wizards can safely channel magic while remaining protected behind enemy lines. A doom strider is the heavy assault vehicle of the fantasy world, an enormous creation capable of laying waste to vast hordes of enemies or going toe-to-toe

with more powerful individual creatures.

Above all, these are weapons of war. They are most effective when deployed to battlefields, where wide open spaces and fields of fire allow them to control the environment with superior weaponry and greater range. While a doom strider—especially the smaller models—could be used to venture into dungeons, they can be more difficult to control in such small

spaces and are often unable to use all of the weapons at their disposal when so confined. Of course, this does not prevent adventurers from acquiring these weapons and using them to further their own goals. Ever an ingenious and inventive lot, adventurers have done much to expand the role of the doom strider in the worlds in which they exist.

In this book, you will find all the information you need to add doom striders to your campaign. From how these powerful weapons might be introduced into your world, to the ways in which they can transform the battlefield, this book provides you with the tools needed to bring doom striders to life.



nimated statues and magically-enhanced suits of armor are not that far removed from one another, so it is not much of a leap to assume that the two would eventually be combined. A doom strider is essentially a powerful suit of armor that increases the size and power of its wearer. While within a doom strider, a captain becomes

much more powerful, capable of wielding weapons that simply cannot be used without the power of a doom strider to back them up.

Doom striders represent a natural evolution of the fantasy arms race. Because they are operated by mimicking the motions of the captain's body, they can be piloted with relative ease and allow skilled combatants to use their natural abilities while within the construct. Because they are so large, they can be



Introduction

crammed with weapons and layered with enormous plates of armor. As a further benefit, they allow several individuals to work together as a team to deliver even more pain to their enemies than they could accomplish on their own.

In addition to their martial capabilities, doom striders are also powerful deterrents. A horde of orcs might not think twice about taking a run at a defended fortress, but the presence of a 50-foot tall giant within that same fortress may very well give them pause.

Doom striders also serve as a sign of prosperity and advanced magical knowledge within a territory. Any kingdom that fields a doom strider is showing its neighbors that it has enough wealth to construct such a monstrosity and that it has the magical expertise to get it up and running. The doom strider is a formidable figurehead, one that can give even aggressive, well-armed bands of attackers serious pause.

For religions, doom striders serve as iconic symbols of faith. A church that constructs a doom strider in the image of its gods or divine servants now has a powerful, physical representation of its faith. Not only does this draw in followers (who are probably too frightened to *not* join a church after seeing its priests piloting such enormous weapons), but it also dissuades enemy religions from doing anything rash.

Doom striders also present a threat that large and traditionally arrogant creatures often take more seriously than a unit of armored knights. A dragon, for example, is unlikely to be overly concerned with your average man-at-arms, but when that is encased in tons of powered armor and bristling with weapons, it becomes a more obvious threat. In a world of monsters and magical mayhem, the doom strider can give a ruler or military leader the space he needs to negotiate with hostile forces.

The need to transport valuable cargo can also give rise to the doom strider. When the sixth merchant caravan in a month goes missing, it might be a worthwhile investment to create some doom striders with cargo capacity to lug the goods from place to place. Fast as a horse and able to traverse difficult terrain, doom striders may even become the primary means of long-distance transportation in some cultures. A land filled with shallow swamps, for example, could definitely benefit by having large, bipedal constructs capable of transporting groups through terrain they would otherwise be forced to traverse on foot.

And, of course, the most likely reason for doom striders to arise in a campaign is through the meddling of a group of adventurers. Wealthy and bored wizards along with their companions are quite likely to come up with these massive engines of war simply to pass the time, or to test out a pet theory. With ridiculous wealth and power at their disposal, there's just no telling what adventurers might devise.

How to Use This Book

oom Striders is divided into several sections, each of which details a particular aspect of doom striders and their use in your campaign. There's no need to read the book from cover to cover, instead, just flip to those sections you're interested in and start reading.


The first section following the Introduction is the **Doom Strider Campaign**. In this section is information on how doom striders impact a world, their role in society, and two types of individuals that utilize doom striders—mercenaries and privateers.

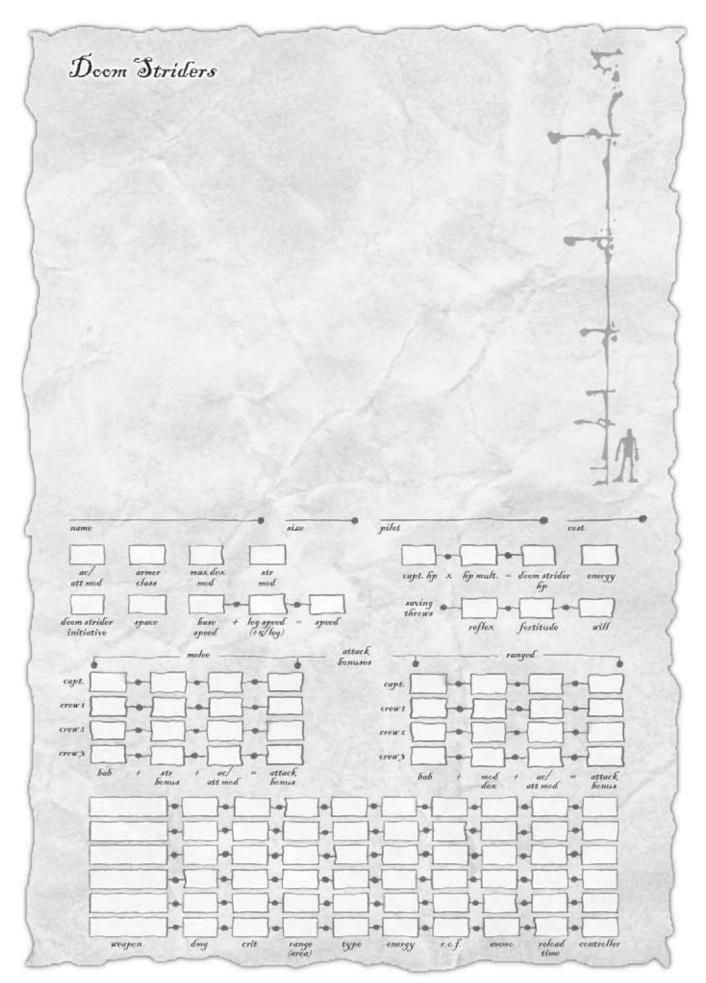
Once you've read through the possible impacts of introducing doom striders to your world, you're ready to begin **Building the Doom Strider**. This chapter contains all the information necessary to construct one of these monstrosities, from selecting its body parts to bolting on every last widget and weapon needed to create the perfect tool of destruction.


Now that the doom strider is built, **Doom Strider** Combat shows the mechanics behind operating these constructs on the battlefield. This chapter contains all the information you need to run combats involving doom striders, including some tips for mapping.

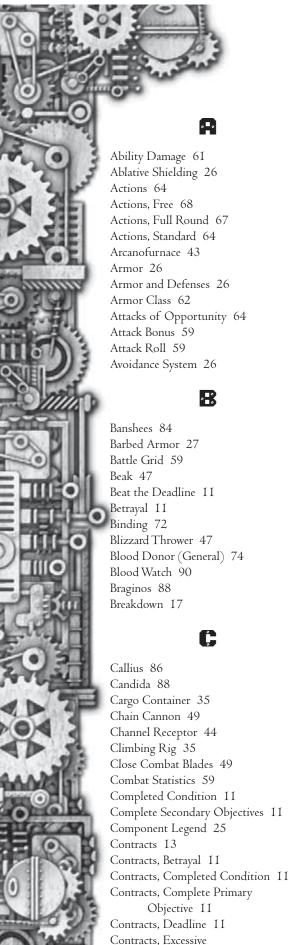
Chapter Four: Captain and Crew looks at those who make the doom striders tick. In that chapter are new prestige classes, skills, and feats that allow you to get the most out of your doom strider and its crew.

Allies & Adversaries provides a selection of doom striders and the characters who pilot them, giving the GM six doom strider units ready to drop into any campaign.









C

Collateral Damage 11

Contracts, Failed Condition 12

Index

Contracts, Payment 14 Controls 31 Control Automaton 32 Conventional Weapons, Mounted 49 Conventional Weapons, Unmounted 49 Corrosive Cannon 50 Craft (Doom Strider) (Int) 23 Crayn 82 Critical Hits 59 Crossbow Cluster 28, 51

Damage 59 Damage, Mass Combat 71 Damage Compensator 36 Damage to the Crew 61 Damage Without a Captain 61 Darnol 92 Detection Lamps 36 Devourer Pod 51 Disadvantages of Privateers 7 Discovery 4 Doom Strideras Creature 73 Doom Strider Captain 76 Dragonscale Armor 28

בֿוֹ

Energized Armor 29 Energy Costs 59 Energy Source 42 Energy Transfer Devices 42 Excessive Collateral Damage 11 Expenses and Salvage Rights 14

Fear 81 Fearsome Mark 37 Feats 74 Filtration System 29 Finding Work Work, Finding 9 Fire Protection 37 Force Caster 52 Fosora 94 Free Actions 68 Fuel 15 Full Round Actions 67

Failed Condition 12

G

Gakin 93 Glyph Plate 29 Grafted Controls 33 Grappling Limb 52 Grinder Club 52 Gutripper 90

._.

Hardened [General] 74 Haros 92 Head 2I Hit Points 62 Hundrag the Burner 80

Initiative 63 Item Harness 37

Jumpers 37

Lash Hammer 53 Legend, Component 25 Life Shock 53 Lightning Soul 29 Lightning Spike 53 Limbs 22 Limb Extender 38 Link Crystal 38 Location and Value Value and Location 9 Lost Angels, The 81 Lucisia 88

Magically Powered Weapons 68 Maintenance 15 Maniris 86 Mass Combat 70 Mass Combat, Modifiers 71 Master Engineer 77 Materials 18 Mechanical Controls 33 Mental Controls 34 Mercenaries 8 Metal Fury 93

Index

Mindshaker Medallion 39 Miscellaneous Augmentations 34 Monster Feats and Captains 75

• •

Natural Pilot [General] 74 Negative Energy Blaster 53

Operating a Unit 9 Opportunity, Attacks of 64 Organic Controls 34 Outfitting 25 Overcoming Damage Reduction 62

P

Passenger Platforms 39
Payce 82
Payment 14
Polosian 84
Pondol 89
Powered Torches 39
Power Coupling 39
Prayer Engine 44
Prestige Classes 76
Privateers 7
Profession (doom strider engineer) 75
Profession (siege engineer) 75
Putting it Together 6

Raysa 82
Reactive Armor 29
Reflexive Defense Firing Mechanism 39
Reiella Flickerthorn 79
Reinforced Infrastructure 30
Remote Controls 34
Repairs 17
Reputation 10
Revelation 6
Role of the Captain 72

5

Salvage 17 Sarndilar 90 Saving Throws 63 Scavenger [General] 74 Scroll Bolts 53 Secret of the Doom Strider 5 Shard Cannon 54 Shell, Armor Piercing 54 Shell, Concussion 54 Shell, Double 54 Shell, Flesh Tearer 54 Shell, Scatter 54 Shiver Cloak 30 Shock 80 Shudder Fist 54 Size 19 Skills 75 Special Maneuvers 69 Speed 62 Speed Catalyst 40 Spellcasting 69 Spell Resistance 69 Standard Actions 64 Starfire 55 Stinging Cloud 31, 56 Strength Booster 40 Strider Linkages 40 Sun Lord's Chosen 86 Surge Capacitor 56 Surge Control [General] 74

٦.

Table I: Construction Materials 19
Table I0: Weapons 48
Table 2: Doom Strider Torsos 21
Table 3: Heads 22
Table 4: Limbs 23
Table 5: Abilities 24
Table 6: Armor & Defenses 26
Table 7: Controls 32
Table 8: Miscellaneous Augmentations 35

Table 9: Energy Sources 42
Targeting Beam 40
Tasos 89
Tayger 84
Temple Banner 42
Thundergun 56
Torso 20
Touch Attacks 62
Troll Gum Cannon 57
Turko 93



Upkeep 15




Vampiric Harness 47 Vampiric Translator 46 Vent Control [General] 75 Vined Armor 31 Vine Clot Bolt 57



Water Cannon 58 Weapons & Accessories 47 Weapon Attacks and Reach 68 Witch Hunters, The 79 Wyrm Throat 58



Yace 94



n20 License

d20

OPEN GAME LICENSE Version 1.0a

The following text is the property of Wizards of the Coast, Inc. and is Copyright 2000 Wizards of the Coast, Inc ("Wizards"). All Rights Reserved.

- 1. Definitions: (a)"Contributors" means the copyright and/or trademark owners who have contributed Open Game Content; (b)"Derivative Material" means copyrighted material including derivative works and translations (including into other computer languages), potation, modification, correction, addition, extension, upgrade, improvement, compilation, abridgment or other form in which an existing work may be recast, transformed or adapted; (c) "Distribute" means to reproduce, license, rent, lease, sell, broadcast, publicly display, transmit or otherwise distribute; (d)"Open Game Content" means the game mechanic and includes the methods, procedures, processes and routines to the extent such content does not embody the Product Identity and is an enhancement over the prior art and any additional content clearly identified as Open Game Content by the Contributor, and means any work covered by this License, including translations and derivative works under copyright law, but specifically excludes Product Identity. (e) "Product Identity" means product and product line names, logos and identifying marks including trade dress; artifacts; creatures characters; stories, storylines, plots, thematic elements, dialogue, incidents, language, artwork, symbols, designs, depictions, likenesses, formats, poses, concepts, themes and graphic, photographic and other visual or audio representations; names and descriptions of characters, spells, enchantments, personalities, teams, personas, likenesses and special abilities; places, locations, environments, creatures, equipment, magical or supernatural abilities or effects, logos, symbols, or graphic designs; and any other trademark or registered trademark clearly identified as Product identity by the owner of the Product Identity, and which specifically excludes the Open Game Content; (f) "Trademark" means the logos, names, mark, sign, motto, designs that are used by a Contributor to identify itself or its products or the associated products contributed to the Open Game License by the Contributor (g) "Use", "Used" or "Using" means to use, Distribute, copy, edit, format, modify, translate and otherwise create Derivative Material of Open Game Content. (h) "You" or "Your" means the licensee in terms of this agreement.
- 2. The License: This License applies to any Open Game Content that contains a notice indicating that the Open Game Content may only be Used under and in terms of this License. You must affix such a notice to any Open Game Content that you Use. No terms may be added to or subtracted from this License except as described by the License itself. No other terms or conditions may be applied to any Open Game Content distributed using this License.
- 3.Offer and Acceptance: By Using the Open Game Content You indicate Your acceptance of the terms of this License.
- 4. Grant and Consideration: In consideration for agreeing to use this License, the Contributors grant You a perpetual, worldwide, royalty-free, non-exclusive license with the exact terms of this License to Use, the Open Game Content.
- 5.Representation of Authority to Contribute: If You are contributing original material as Open Game Content, You represent that Your Contributions are Your original creation and/or You have sufficient rights to grant the rights conveyed by this License.
- 6.Notice of License Copyright: You must update the COPYRIGHT NO-TICE portion of this License to include the exact text of the COPY-RIGHT NOTICE of any Open Game Content You are copying, modify-

ing or distributing, and You must add the title, the copyright date, and the copyright holder's name to the COPYRIGHT NOTICE of any original Open Game Content you Distribute.

- 7. Use of Product Identity: You agree not to Use any Product Identity, including as an indication as to compatibility, except as expressly licensed in another, independent Agreement with the owner of each element of that Product Identity. You agree not to indicate compatibility or co-adaptability with any Trademark or Registered Trademark in conjunction with a work containing Open Game Content except as expressly licensed in another, independent Agreement with the owner of such Trademark or Registered Trademark. The use of any Product Identity in Open Game Content does not constitute a challenge to the ownership of that Product Identity. The owner of any Product Identity used in Open Game Content shall retain all rights, title and interest in and to that Product Identity.
- 8. Identification: If you distribute Open Game Content You must clearly indicate which portions of the work that you are distributing are Open Game Content.
- 9. Updating the License: Wizards or its designated Agents may publish updated versions of this License. You may use any authorized version of this License to copy, modify and distribute any Open Game Content originally distributed under any version of this License.
- 10 Copy of this License: You MUST include a copy of this License with every copy of the Open Game Content You Distribute.
- 11. Use of Contributor Credits: You may not market or advertise the Open Game Content using the name of any Contributor unless You have written permission from the Contributor to do so.
- 12 Inability to Comply: If it is impossible for You to comply with any of the terms of this License with respect to some or all of the Open Game Content due to statute, judicial order, or governmental regulation then You may not Use any Open Game Material so affected.
- 13 Termination: This License will terminate automatically if You fail to comply with all terms herein and fail to cure such breach within 30 days of becoming aware of the breach. All sublicenses shall survive the termination of this License.
- 14 Reformation: If any provision of this License is held to be unenforceable, such provision shall be reformed only to the extent necessary to make it enforceable.

15 COPYRIGHT NOTICE

Open Game License v 1.0 Copyright 2000, Wizards of the Coast, Inc.

Doom Striders Copyright 2004, Bastion Press, Inc.

Bastion Press Open Gamine Content

The entire contents of *Doom Striders* is considered Open Content, except the cover, artwork, and other graphic elements. The cover, artwork, and other graphic elements are Product Identity and owned solely by Bastion Press, Inc.